

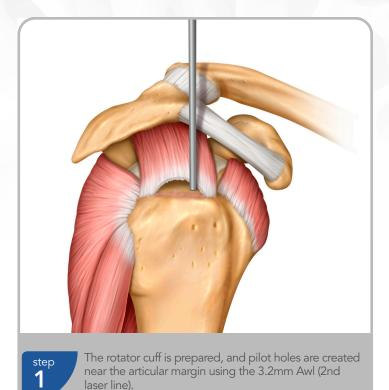
Rotator Cuff Repair

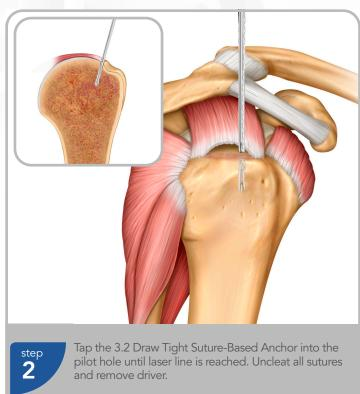
Draw Tight Suture-Based Anchor **and AP Knotless Push-In Suture Anchors**

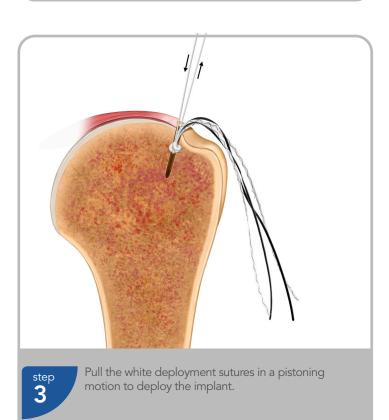
Parcus Medical has joined **Anika**

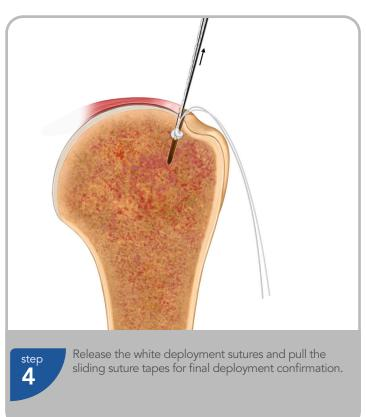


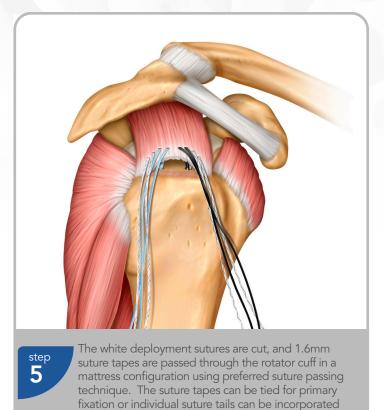
Surgical Technique Guide



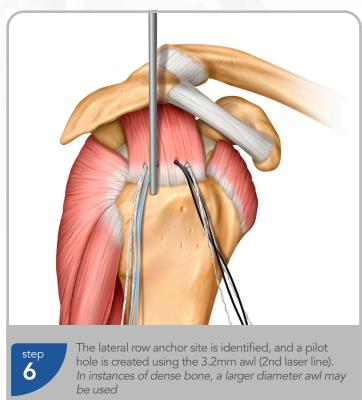





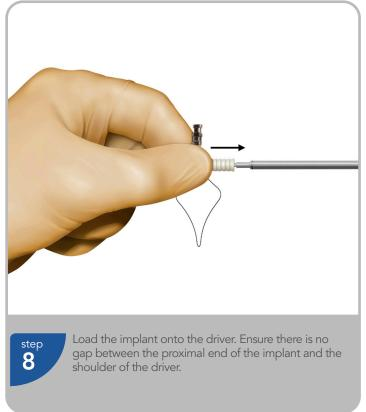


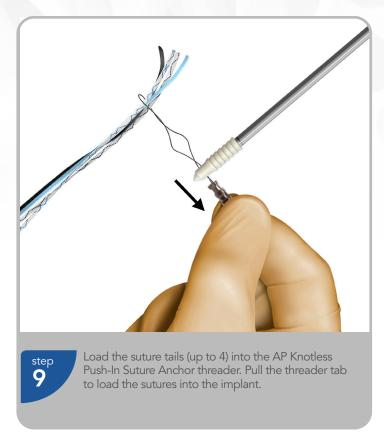


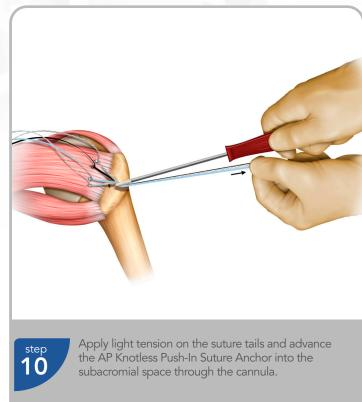
into lateral row fixation.

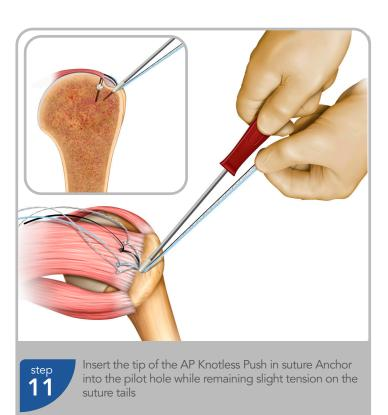


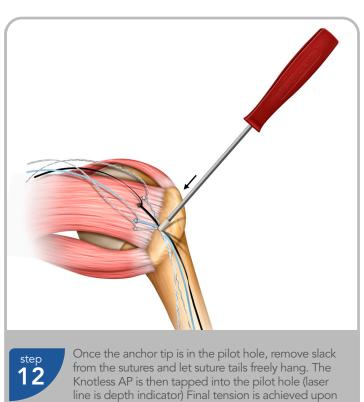




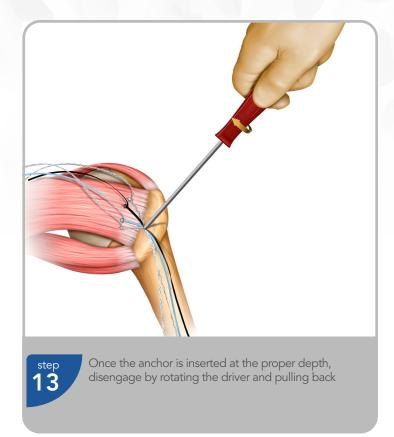


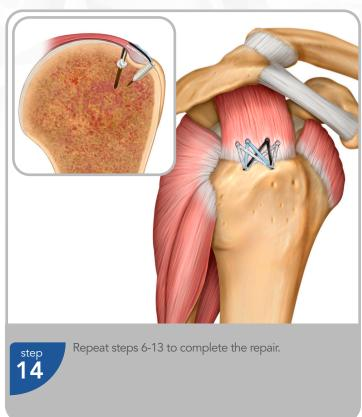






insertion.





Draw Tight Suture-Based Anchor



Draw Tight Suture-Based Anchors are recommended for use in both large and small-joint repairs. Made with UHMWPE and a natural PEEK-OPTIMA power tip.

Features & Benefits

Small insertion footprint & sub-cortical fixation

· Bone sparing

Deployment Sutures

Tactile confirmation the anchor has been successfully deployed


DrawTight Suture-Based Anchors								
Part #	Diameter (mm)	Length (mm)	Description	Material	QTY/Box			
10820	3.2	-	Draw Tight, push-in, suture-based anchor, w/2, #2 sutures (blu & blu/blu)	UHMWPE	1			
10588	3.2	_	Draw Tight, push-in, suture-based anchor, w/2, #2 sutures (wht/blu & wht/blk)	UHMWPE	1			

Draw Tight Suture-Based Anchors w/Suture Tape								
Part #	Diameter (mm)	Length (mm)	Description	Material	QTY/Box			
11151	3.2	-	Draw Tight, push-in, suture-based anchor, w/2, 1.6mm suture tapes (wht/blu & wht/blk)	UHMWPE	1			
11288	3.2	-	Draw Tight, push-in, suture-based anchor, w/2, 1.6mm suture tapes (blu, wht/blu)	UHMWPE	1			
11289	3.2	_	Draw Tight, push-in, suture-based anchor, w/2, 1.6mm suture tapes (blk, wht/blk)	UHMWPE	1			

Instrumentation for Draw Tight Suture-Based Anchors								
Part #	Diameter (mm)	Joint	Description		Single-use/ Reusable			
10365	3.2	Shoulder	Awl	Unsterile	Reusable			



AP Knotless Push-In Suture Anchors



Knotless AP Push-In Suture Anchors are recommended for use in both large and small-joint repairs. The proven design of the Knotless Product family, is updated with Parcus Advanced Polymer (AP) material that is comprised of 70% PLGA and 30% B-TCP.

Features & Benefits

Advanced Polymer

• Resorbable, radiolucent, and MR safe

Knotless

- Provides a step-saving alternative to conventional "knotted" suture anchors
- Eliminates "knot stacks" associated with soft tissue irritation

AP Knotless							
Part #	Diameter (mm)	Length (mm)	Description	Material	QTY/Box		
10803	4.5	16.3	45 Knotless, push-in, suture anchor, w/suture passer	AP	1		
10804	5.5	18.1	55 Knotless, push-in, suture anchor, w/suture passer	AP	1		

AP Knotless Instrumentation							
Part #	Diameter (mm)	Joint	Description	Sterile/ Unsterile	Single-use/ Reusable		
10365	3.2	Shoulder	Awl	Unsterile	Reusable		







Parcus Medical, LLC. 6423 Parkland Drive, Sarasota, FL 1-941-755-7965 • www.parcusmedical.com

